Obamacare - By the Numbers

Written by Nate Link, MD

Video-editing by Daniel Innovate

Music from <u>https://filmmusic.io</u> "Bass Walker" by Kevin Macleod (<u>https://incompetech.com</u>) License: CC by (<u>https://creative.commons.org/licenses/by/4.01/</u>)

References

- 1. Uberoi, Namrata, Kenneth Finegold, and Emily Lee. *Health insurance coverage and the Affordable Care Act,* 2010-2016. Department of Health and Human Services. ASPE Brief. March 3, 2016. https://aspe.hhs.gov/
- 2. Table 1. National Health Expenditures; Aggregate and Per Capita Amounts, Annual Percent Change and Percent Distribution: Calendar Years 1960-2018. Centers for Medicare & Medicaid Services. 2019. https://www.communication.com/active-communication-communi
- 3. 2016 Employer Health Benefits Survey: Summary of Findings. The Kaiser Family Foundation and Health Research & Educational Trust, 2018. www.kff.org/health-costs/report/2019-employer-health-benefits
- 4. Private Health Insurance Premiums and Public Policy. Congressional Budget Office. February, 2016.
- 5. Holahan, John and Stacey McMorrow. Slow Growth in Medicare and Medicaid Spending per Enrollee Has Implications for Policy Debates. Urban Institute. February 11, 2019. www.urban.org/research/publication

•

6. Butler, Stuart. Heritage Talking Points: A policy maker's guide to the health care crisis. Part II: the Heritage Consumer Choice Health Plan. (Washington, D.C.: The Heritage Foundation, 1992)





























higher cost share when you use	e healthcare.		
Anthem.	伊 Health Net	blue 👽 of california	
Anthem ^{msp} Bronze 60 Health Savings Account	Health Net Bronze 60 PPO	Blue Shield Bronze 60 Health Savings Accoun: PPO	
Total Moethly	Tota Monthly Premiums: \$528	Total Monthly Premiums \$534	
Premiums: \$491	Monthly Premium		
tance (Tax Credit): Monthly Premium		Monthly Premium Assistance (Tax Credit):	
r Total Monthly ayment: \$158 Your Total Monthly Peyment: \$161	Your Tctal Monthly	\$330	
	Payment: \$197 VIEW DETAILS	Your Total Monthly Payment: \$204	
	Anthem ^{msp} Bronze 60 Health Savings Account EPO Total Moethly Premiums \$491 Menthly Premium Assistance (Tax Credit) \$330 Your Total Monthly	Anthem ^{msp} Bronze 60 Health Savings Account EPO Health Net Bronze 60 PPO Total Mosthly Premiums \$491 Total Monthly Premiums \$528 Menthly Premium Assistance (Tax Credit): \$330 Monthly Premium Assistance (Tax Credit): \$330 Your Total Monthly Payment: \$197	

	Base Tier	Tier 1	Tier 2	Tier 3
Singles	\$90,000 or less	\$90,001- \$105,000	\$105,001- \$140,000	\$140,001 or more
Families & \$180,000 or less For families with after the first.	\$180,001 \$210,000	\$210,001 \$280,000	\$280,001 or more	
	For families with c after the first.	or families with children, the thresholds are increased by \$1,500 for each child liter the first.		
Rebate for under 65-year-olds	29.04%	19.36%	9.68%	0%
Rebate for 65 to 70-year-olds	33.88%	24.20%	14.52%	0%
Rebate for 70- year-olds & over	38.72%	29.04%	19.36%	0%





This Photo by Unknown Author is licensed under CC BY-NC-ND







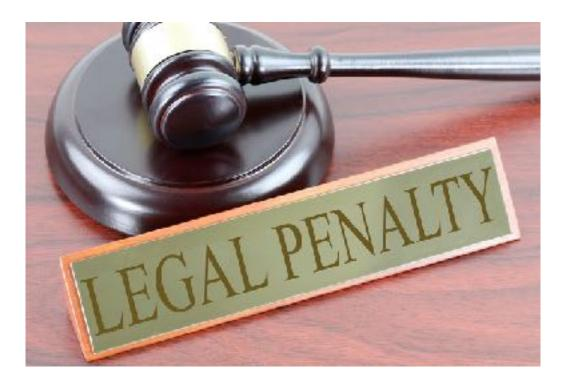








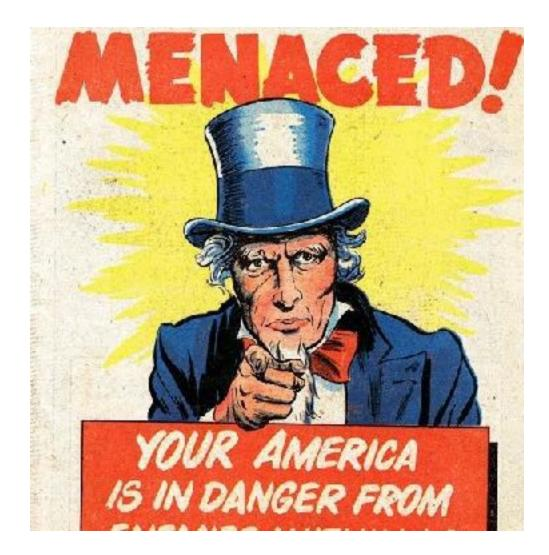




MONTHLY JOURNAL OF PUBLISHED ON THE 15 THE EACH MONTH SEPTEMBER, EXCEPTED. F REEDOM EQUALITY BEFORE THE LAW. PRICE 14 SINGLE COPY. OR 1: 60. PEE ANNUM, POSTED. No. 240. FEBRUARY, 1998.

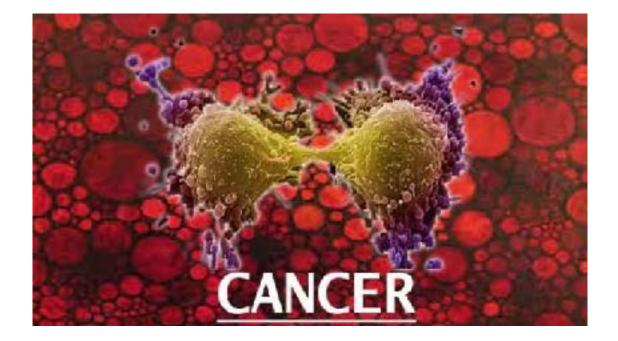
<u>This Photo</u> by Unknown Author is licensed under \underline{CC} <u>BY-SA</u>






















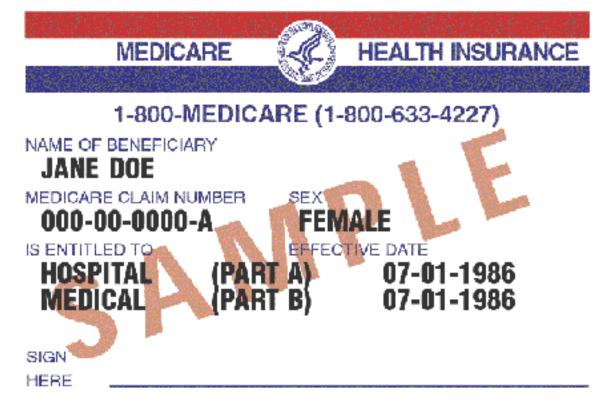












DO NOT SEND CLAIMS FOR PAYMENT OF MEDICARE BENEFITS TO THIS (4) ADDRESS



This Photo by Unknown Author is licensed under \underline{CC} BY



coverage you

· A rates time county in-

